

#### MAYOR JOE MARINE'S

## 2024 STATE OF THE CLTY

City of Mukilteo



# City Snapshot

Mukilteo, Washington Population: 21,096

County

City Staff: 139.3 FTEs

Rank: 13th Largest in Snohomish



### 2024 Budget

Taxes 75.8%

#### **General Fund** Revenue

Licenses and Permits 11.7%

> Intergov. revenue 4.4%

> > Fines and Penalties 1.1%

Misc. Revenue 4.5%



### 2024 Budget

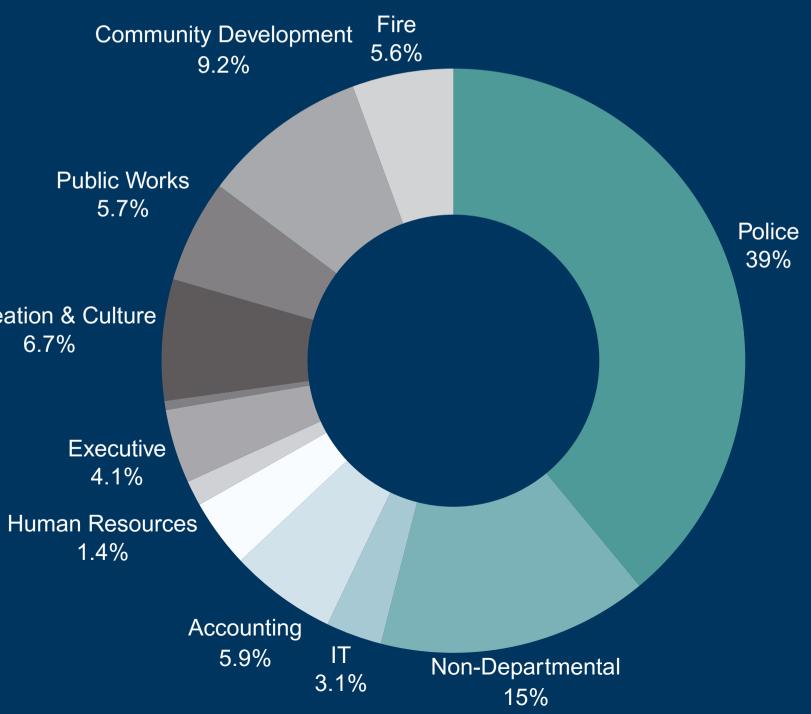


**Recreation & Culture** 6.7%

4.1%

1.4%

#### **General Fund** Expenditures

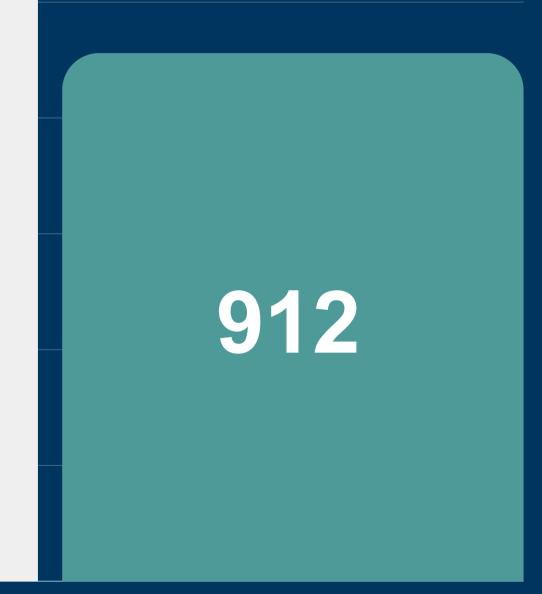




### **Crime Stats**

### Crime overall trending down from 2022-2023





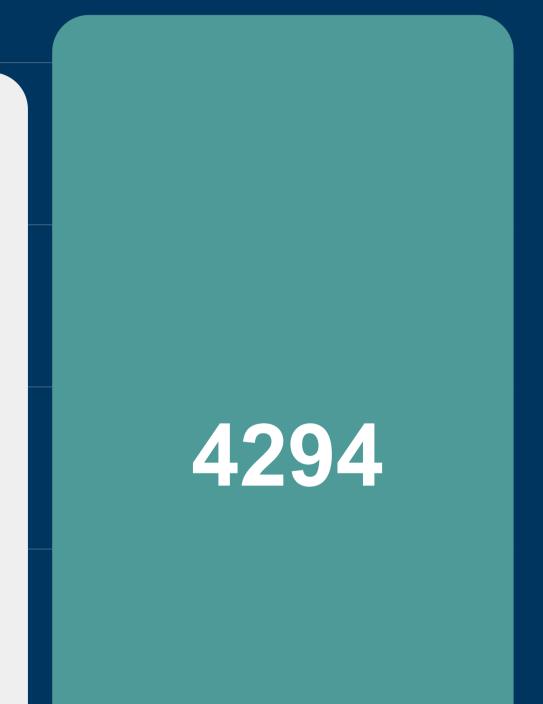




### Traffic Stops

### Traffic stops trending up from 2022-2023





#### Traffic Stops


### Ferry Light Signal Timing




### **Emergency Medical Services**

#### EMS LEVY

EMS levy collection rate has decreased from \$0.50 per \$1,000 of assessed value to \$0.27



### Waterfront Redevelopment



#### Annexation



### Housing Density

#### **Recent laws from the** Legislature include


- - residential lot
- growth areas

• Must now allow for two units per Must allow two Accessory Dwelling Units (ADUs) per lot in all urban



#### **Gateway and Park Signs**





#### **Dirt Jump Park**

Est. Completion Spring 2024



#### South Mukilteo Park

#### Potential Rendering Shown





-----

#### SR 525 Bridge Replacement

**Design Phase** 



#### **Harbour Point Boulevard Pathway**

#### Construction in 2024





#### 47th PI West Repaving & Restriping

Construction in 2024



### Legislative Priorities

Installation of two
Pickleball Courts

 Mukilteo Waterfront Parking Structure Feasibility and Demand Study

South Mukilteo Park
Construction

### Upcoming Events







Curbside Cleanup

Earth Day Community Cleanup

Coffee with Seniors



**Council Chats** 



### Spooktacular & Merry Mukilteo

